

A sophisticated statement, Aruba Block features oversized, plump cushion seating. Four uniquely designed components ensure it's configurable to a variety of alfresco and outdoor spaces.

<b>UPH</b>	OLS'	TERY
COL	OUF	?

COLOGIC	770 (121() (20
Lead	Sunbrella Outdoor Fabric (100% Acrylic)

**MATERIALS** 

#### **DIMENSIONS**

WIDTHS	Various
DEPTH	Various
SEAT HEIGHT	360mm
ARM HEIGHT	560mm

COVERS	Non-Removable
PROFILE	Medium
FILLING	Quickdry Foam
LEG MATERIAL	Aluminium
JOINING BRACKETS	Not Included

## COMPONENTS & CONFIGURATIONS

Please refer following page.

#### **NOTES**

Modulars are ordered as separate units available in left (LFT) or right (RIT) facing orientation. As you stand in front of the sofa the arm will be in either the left of right side of the modular component. Please refer website for care instructions.

As product specifications sometimes change, please confirm with your GlobeWest salesperson before placing your order.

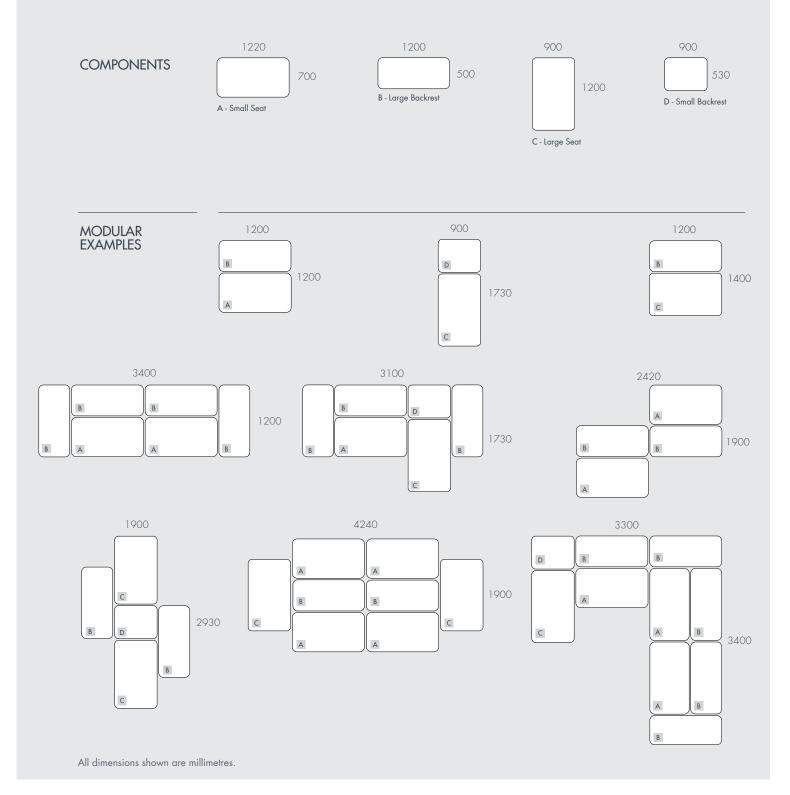


(LD)





# ARUBA BLOCK




KEY	DESCRIPTION	PRODUCT CODE	WIDTH	DEPTH	HEIGHT
Α	Small Seat Sofa	SOF-ARUBA-BLK-SEAT-SM	1220	700	360
В	Large Backrest Sofa	SOF-ARUBA-BLK-BACK-LG	1200	500	560
С	Large Seat Sofa	SOF-ARUBA-BLK-SEAT-LG	900	1200	360
D	Small Backrest Sofa	SOF-ARUBA-BLK-BACK-SM	900	530	560

## CONTACT US

To find out more information or place an order please contact us.

- T. 1800 722 366
- E. enquiries@globewest.com.au





The Aruba Cube Modular sofa can elevate an outdoor space with ease. Its clean lines and versatile style are enhanced by durable quick dry foam and Sunbrella fabric for long-lasting style and beauty. With 5 components including an ottoman, its application matches a range of configurations.

UPHOLSTERY COLOUR	MATERIALS		LEG COLOUR
Bark	Sunbrella (100% Acrylic)		Black
Lead	Sunbrella (100% Acrylic)		Black
DIMENSIONS	;	COVERS	Non-Removable
WIDTHS	Various		
DEPTH	Various	PROFILE	Medium
SEAT HEIGHT	420mm	FILLING	Quickdry Foam
ARM HEIGHT	530mm	<u> </u>	
		LEG MATERIAL	Aluminium
		JOINING BRACKETS	Included

## COMPONENTS & CONFIGURATIONS

Please refer following page.

#### **NOTES**

Modulars are ordered as separate units available in left (LFT) or right (RIT) facing orientation. As you stand in front of the sofa the arm will be in either the left of right side of the modular component. Please refer website for care instructions.

As product specifications sometimes change, please confirm with your GlobeWest salesperson before placing your order.





Bark (BAR)

Lead (LD)





## ARUBA CUBE

#### **COMPONENTS**



1080 900







A - 1 Seater Center


B - 1 Seater Left Arm


C - 1 Seater Right Arm

D - Corner


E - Ottoman

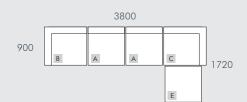
#### **MODULAR EXAMPLES**













All dimensions shown are millimetres.

KEY	DESCRIPTION	PRODUCT CODE	WIDTH	DEPTH	HEIGHT
Α	Centre Sofa	SOF-ARUBA-CUB1S-CTR	820	900	750
В	1 Seater Left Arm Sofa	SOF-ARUBA-CUB1S-LFT	1080	900	750
С	1 Seater Right Arm Sofa	SOF-ARUBA-CUB1S-RIT	1080	900	750
D	Corner Sofa	SOF-ARUBA-CUB-CNR	900	900	750
Е	Ottoman	SOF-ARUBA-CUB-OTT	820	820	450

#### **CONTACT US**

To find out more information or place an order please contact us.

T. 1800 722 366

E. enquiries@globewest.com.au



The Aruba Platform's asymmetrical design makes a sophisticated statement. Sunbrella upholstery ensures the collection's durability equals its refined sense of style. Four components ensure it can be customised to a range of outdoor environments. With unadorned silhouettes – from square lines to platform bases – and plump cushioning, Aruba is a stunning modern design that encourages endless relaxation.

UPHOLSTERY COLOUR	MATERIALS			FRAME COLOUR
Sooty	Sunbrella Outdoo	or Fabric (100%	Acrylic)	Matt Black
Canvas	Sunbrella Outdoo	or Fabric (100%	Acrylic)	Matt White
DIMENSIONS			COVERS	Non-Removable
WIDTHS	Various			0.1.0
DEPTH	Various		PROFILE	Soft Cushion
SEAT HEIGHT	370mm		FILLING	Quickdry Foam
ARM HEIGHT	500mm			
			LEG MATERIAL	Powder Coated Aluminium
COMPONENT	TS & CONFIGUR	ATIONS	JOINING BRACKETS	Included

#### **COMPONENTS & CONFIGURATIONS**

Please refer following page.

#### **NOTES**

Modulars are ordered as separate units available in left (LFT) or right (RIT) facing orientation. As you stand in front of the sofa the arm will be in either the left of right side of the modular component. Please refer website for care instructions.

As product specifications sometimes change, please confirm with your GlobeWest salesperson before placing your order.

## **COLOURS COLOUR** Matt Black Sooty (SOOT) Canvas Matt White (CVS)

**FRAME** 

**UPHOLSTERY** 



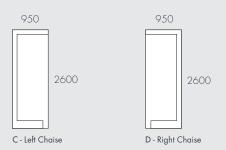


# ARUBA PLATFORM

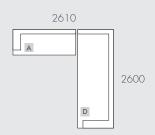
#### COMPONENTS

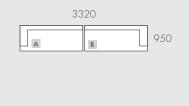


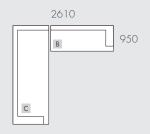


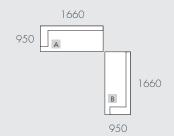


## MODULAR EXAMPLES









All dimensions shown are millimetres.

KEY	DESCRIPTION	PRODUCT CODE	WIDTH	DEPTH	HEIGHT
Α	2 Seater Left Arm	SOF-ARUBA-PLT-2S-LFT	1660	950	680
В	2 Seater Right Arm	SOF-ARUBA-PLT-2S-RIT	1660	950	680
С	Left Chaise	SOF-ARUBA-PLT-LFT-CHS	950	2600	680
D	Right Chaise	SOF-ARUBA-PLT-RIT-CHS	950	2600	680

<sup>\*</sup>Coffee Table also available

#### **CONTACT US**

To find out more information or place an order please contact us.

T. 1800 722 366

E. enquiries@globewest.com.au



A striking modern collection, Aruba Square blurs the lines between indoor and outdoor living. Soft, plump seating and back cushioning invites relaxation whilst matt black legs add a refined touch. Four uniquely designed components ensure it's configurable to a variety of alfresco and outdoor spaces.

UPHOLSTERY COLOUR	MATERIALS		Frame Colour
Putty	Sunbrella Outdoo	Fabric (100% Acrylic)	Matt Black
DIMENSIONS	3	COVERS	Non-Removable
WIDTHS	Various		
DEPTH	Various	PROFILE	Soft Cushion
SEAT HEIGHT	380mm	FILLING	Quickdry Foam
ARM HEIGHT	580mm		,
		LEG MATERIAL	Powder Coated Aluminium
		JOINING BRACKETS	Included

#### **COMPONENTS & CONFIGURATIONS**

Please refer following page.

#### **NOTES**

Modulars are ordered as separate units available in left (LFT) or right (RIT) facing orientation. As you stand in front of the sofa the arm will be in either the left of right side of the modular component.

Please refer website for care instructions.

As product specifications sometimes change, please confirm with your GlobeWest salesperson before placing your order.



Putty (PUTT)

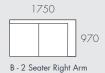


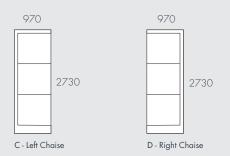


# ARUBA SQUARE

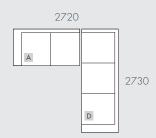
#### **COMPONENTS**



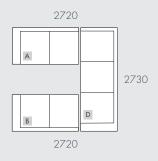


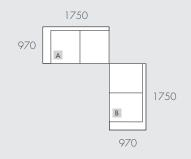


## MODULAR EXAMPLES










All dimensions shown are millimetres.

KEY	DESCRIPTION	PRODUCT CODE	WIDTH	DEPTH	HEIGHT
Α	2 Seater Left Arm	SOF-ARUBA-SQU-2S-LFT	1750	970	580
В	2 Seater Right Arm	SOF-ARUBA-SQU-2S-RIT	1750	970	580
С	Left Chaise	SOF-ARUBA-SQU-LFT-CHS	970	2730	580
D	Right Chaise	SOF-ARUBA-SQU-RIT-CHS	970	2730	580

## CONTACT US

To find out more information or place an order please contact us.

- T. 1800 722 366
- E. enquiries@globewest.com.au



Introduce cocooned comfort with the Cabana Link Modular Sofa. With a woven high back and arm, combine components to create a moment of intimate rest and relaxation.

UPHOLSTERY COLOUR MATERIALS		FRAME COLOUR
Snow/Chalk	Sunproof Outdoor Fabric (100% Olefin)/Ecolene Resin	White
Snow/Natural	Sunproof Outdoor Fabric (100% Olefin)/Ecolene Resin	White
		YYTIIIC

DIMENSIONS	
WIDTHS	Various
DEPTH	Various
SEAT HEIGHT	360mm

COVERS	Removable
PROFILE	Medium Cushion
FILLING	Standard Foam
LEG MATERIAL	Aluminium
JOINING BRACKETS	Included

#### **COMPONENTS & CONFIGURATIONS**

Please refer following page.

#### **NOTES**

Modulars are ordered as separate units available in left (LFT) or right (RIT) facing orientation. As you stand in front of the sofa the arm will be in either the left of right side of the modular component. Please refer website for care instructions.

As product specifications sometimes change, please confirm with your GlobeWest salesperson before placing your order.

#### **UPHOLSTERY COLOURS**

**FRAME COLOUR** 



(SNW/CHK)



Snow/Natural (SNW/NAT)

White



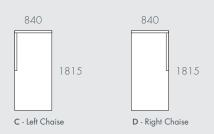


# CABANA LINK

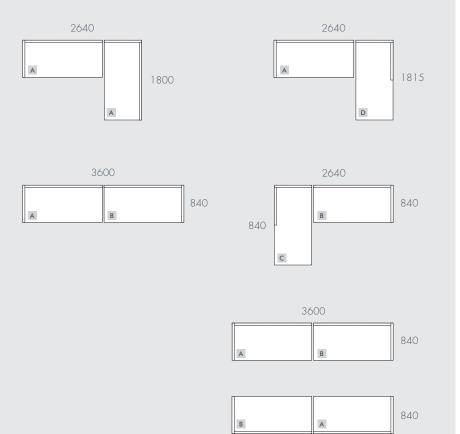
#### **COMPONENTS**







#### MODULAR EXAMPLES



All dimensions shown are millimetres.


KEY	DESCRIPTION	PRODUCT CODE	WIDTH	DEPTH	HEIGHT
Α	2 Seater Left Sofa	SOF-CABA-LINK-2S-LFT	1800	840	815
В	2 Seater Right Sofa	SOF-CABA-LINK-2S-RIT	1800	840	815
С	Left Chaise Sofa	SOF-CABA-LINK-LFT-CHS	840	1815	815
D	Right Chaise Sofa	SOF-CABA-LINK-RIT-CHS	840	1815	815

#### **CONTACT US**

To find out more information or place an order please contact us.

T. 1800 722 366

E. enquiries@globewest.com.au



Contemporary and fresh, the Cabana Weave welcomes sophisticated colourways outdoors. Chunky rope weave contrasts with a clean powder-coated, galvanised steel frame, inviting a sophisticated finish.

UPHOLSTERY COLOUR	MATERIALS		
Charcoal	100% Acrylic Fabric		
lvory	100% Acrylic Fabric		
DIMENSIONS	S	COVERS	Removable
WIDTHS	Various		
DEPTH	Various	PROFILE	Medium Cushion
SEAT HEIGHT	425mm	FILLING	All Weather Foam
		LEG MATERIAL	Metal
		JOINING Brackets	Included

#### **COMPONENTS & CONFIGURATIONS**

Please refer following page.

#### **NOTES**

Modulars are ordered as separate units available in left (LFT) or right (RIT) facing orientation. As you stand in front of the sofa the arm will be in either the left of right side of the modular component. Please refer website for care instructions.

As product specifications sometimes change, please confirm with your GlobeWest salesperson before placing your order.





Charcoal (CHC)

lvory (IV○)

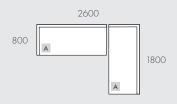
## CABANA WEAVE

#### **COMPONENTS**

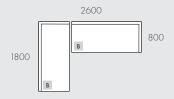


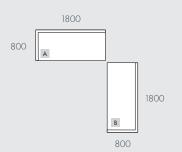


#### MODULAR EXAMPLES









All dimensions shown are millimetres.

KEY	DESCRIPTION	PRODUCT CODE	WIDTH	DEPTH	HEIGHT
Α	2 Seater Left Arm	SOF-CABA-WEAV-2S-LFT	1800	800	800
В	2 Seater Right Arm	SOF-CABA-WEAV-2S-RIT	1800	800	800


#### **CONTACT US**

To find out more information or place an order please contact us.

T. 1800 722 366

E. enquiries@globewest.com.au





Create a cosy lounge atmosphere with the low profile Haven modular sofa range. Built in, platform-style side tables, durable Sunproof upholstery and Quickdry Foam provide practicality to match the beautiful form of 3 configurable components.

UPHOLSTERY COLOUR	MATERIALS		FRAME COLOUR
Snow	Sunproof Outdo	or Fabric (100% Olefin)	Natural Teak
DIMENSIONS		COVERS	Removable
WIDTHS	Various	DDOFUE	A4 1: C 1:
DEPTH	830mm	PROFILE	Medium Cushion
SEAT HEIGHT	280mm	FILLING	Quickdry Foam
		FRAME MATERIAL	Natural Teak

# UPHOLSTERY FRAME COLOUR Snow Natural Teak (SNW/NAT)





#### **COMPONENTS & CONFIGURATIONS**

Please refer following page.

#### **NOTES**

Modulars are ordered as separate units available in left (LFT) or right (RIT) facing orientation. As you stand in front of the sofa the arm will be in either the left of right side of the modular component. Please refer website for care instructions.

As product specifications sometimes change, please confirm with your GlobeWest salesperson before placing your order.

## HAVEN

#### **COMPONENTS**




A - 2 Seater Left Arm





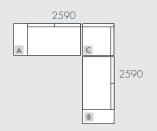
B - 2 Seater Right Arm C - Corner Sofa

## MODULAR EXAMPLES









All dimensions shown are millimetres.

KEY	DESCRIPTION	PRODUCT CODE	WIDTH	DEPTH	HEIGHT
Α	2 Seater Left Arm	SOF-HAVEN-2S-LFT	1760	830	650
В	2 Seater Right Arm	SOF-HAVEN-2S-RIT	1760	830	650
С	Corner Sofa	SOF-HAVEN-CNR	830	830	650


<sup>\*</sup>Coffee table also available

#### **CONTACT US**

To find out more information or place an order please contact us.

T. 1800 722 366

E. enquiries@globewest.com.au



The Montana Collection is inspired by the natural beauty of the Rocky Mountains with a rugged masculine charm and hand-crafted details. Going beyond the beach, inviting a refined sense of style.

## UPHOLSTERY

COLOUR	MATERIALS
lvory	100% Acrylic Fabric

#### **DIMENSIONS**

WIDTHS	Various
DEPTH	Various
SEAT HEIGHT	460mm

COVERS	Removable
PROFILE	Medium Cushion
FILLING	All Weather Foam
LEG MATERIAL	Teak
JOINING BRACKETS	Not Included

#### **COMPONENTS & CONFIGURATIONS**

Please refer following page.

#### **NOTES**

Please refer to the website for care instructions.

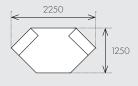
As product specifications sometimes change, please confirm with your GlobeWest salesperson before placing your order.



lvory (I∨○)

# MONTANA BASE

#### COMPONENTS



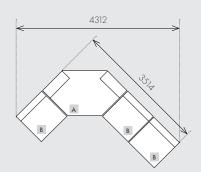
A - Corner Sofa

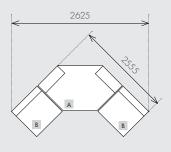


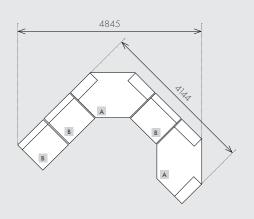
## MODULAR EXAMPLES











All dimensions shown are millimetres.


KEY	DESCRIPTION	PRODUCT CODE	WIDTH	DEPTH	HEIGHT
Α	Corner Sofa	SOF-MONT-BASE-CNR	2250	1250	850
В	Centre Sofa	SOF-MONT-BASE-CTR	960	960	850

#### **CONTACT US**

To find out more information or place an order please contact us.

T. 1800 722 366

E. enquiries@globewest.com.au



Casual style and indoor comfort. The Wilomena is designed for year round entertaining, with a weather resistant teak frame and sunproof cushions.

UPHOLSTERY COLOUR	MATERIALS	FRAME COLOUR
Grey Gully	Sunproof Outdoor Fabric (100% Olefin)	Natural Teak

DIMENSIONS			
WIDTHS	Various		
DEPTH	Various		
SEAT HEIGHT	450mm		
ARM HEIGHT	550mm		

COVERS	Removable
PROFILE	Medium Cushion
FILLING	Quickdry Foam
FRAME MATERIAL	Natural Teak
JOINING BRACKETS	Included

## technical textil

#### **UPHOLSTERY COLOUR**



Grey Gully (GLGY)





#### **COMPONENTS & CONFIGURATIONS**

Please refer following page.

#### **NOTES**


The upholstery used on this modular sofa is Alfresco Only grade. Upholstered components should be covered or stored out of weather when not in use. For more information, please refer to the Care Instructions on our website's resources section or contact your local GlobeWest showroom.

As product specifications sometimes change, please confirm with your GlobeWest salesperson before placing your order.

## WILOMENA

#### **COMPONENTS**










D -Left Chaise Sofa



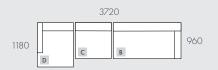
#### MODULAR EXAMPLES











All dimensions shown are millimetres.

KEY	DESCRIPTION	PRODUCT CODE	WIDTH	DEPTH	HEIGHT
Α	2 Seater Left Arm Sofa	SOF-WILO-2S-LFT	1800	960	850
В	2 Seater Right Arm Sofa	SOF-WILO-2S-RIT	1800	960	850
С	Centre Sofa	SOF-WILO-CTR	960	960	850
D	Left Chaise Sofa	SOF-WILO-LFT-CHS	960	1180	850
Е	Right Chaise Sofa	SOF-WILO-RIT-CHS	960	1180	850

#### **CONTACT US**

To find out more information or place an order please contact us.

T. 1800 722 366

E. enquiries@globewest.com.au